

# COFFEE ROASTING MACHINES



Our customers, are our friends...





# MEETING PRE ORDER

Get demands and needs of our customers. Present most suitable projects and machines. Our aim is to present products with the best quality, with affordable budgets.



# TOPER COFFEE ACADEMY **EDUCATION**

Training at Toper
Coffee Academy SCA
and certificate
program.
Provide free books
and consultancy to
customers.



# R & D / DISCOVERY PRODUCTION

Specially designed for you, produce latest technology coffee equipment and coffee production facilities.

Export to
146 countries.

# PRODUCE COFFEE ROASTING MACHINES WITH WORLDWIDE STANDARDS.



# ORGANIZATION SHIPPING

Finished product is delivered to your desired location on time, trouble-free and insured.



# SETUP INSTALLATION

When necessary, provide installation, maintance and training services wherever you need.



#### **TECHNICAL SUPPORT**

### **SPARE PARTS**

Technical services around the world.
Online support for all technical problems.
Deliver spare parts requests as soon as possible.

# About us

Toper built in 1954 in a tiny 33 m2 workshop in Izmir. In those days, Turkey has designed the first wheat mill, the mill for more than 65 years to produce many are still working.

Mr. Nurettin Karakundakoğlu experience, combined with the research of the family's young generation, created new products entered the Yugoslavian market in the early 90's.

After 1995, Toper products were exported to Romania, USA, Canada and Italy with constantly improving technical quality and safety standards. In those years, Toper reduced the roasting time to 9 minutes with its R & D activities. In 1997, Toper started cooperation with TÜBİTAK (The Scientific and Technological Research Council of Turkey) for the first time.

Today, with the participation of the third generation of the family in mechanical, technical, automation, international marketing and business development, Toper manufactures the world's leading coffee processing equipment.

As of 2019, the light that Nurettin Bey lit up in 1954 shines in 146 countries today. Toper is now considered one of the 8 key brands in the world coffee roasting industry. According to reports from several international independent research organizations.









The Roast Master book is a gift for our beloved

customers.

### TOPER COFFEE ACADEMY

Toper Coffee Academy was established to meet the endless need for learning and sharing information about coffee with the SCA system (One of the most reputable institutions in the world.)

Toper has over half a century of experience roasting and grinding coffee on 5 continents. Toper experience, which is developed on all climatic conditions, product types, core types and coffee habits of the world, grows and develops day by day.

SCA, on the other hand, is one of the world's most renowned specialist associations in the world coffee industry, implementing training, quality improvement and

communication programs on coffee. The Toper Coffee Academy combines Toper's expertise in the world with SCA's official training program.

Thanks to this collaboration, students of Toper Coffee Academy receive the prestigious SCA diploma when they complete their education and exams.

In addition, with unique coffee experience, the book urma
The Master of Roasting "written by Ramazan KARAKUNDAKOĞLU and one of our SCA instructors Gökhan Mithat KARAKUNDAKOĞLU contains up-to-date information about coffee technologies. The history

of coffee, green coffee, brewing and tasting are also given as information in this book.

Coffee
Academy,
brings
together the
speciality of
TOPER and
SCA's official
educaiton
program.

# Optical Coffee Roaster 150 gr

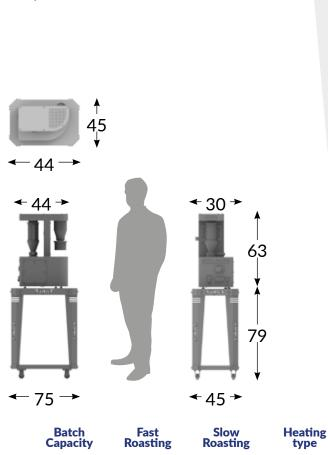
**Toper Optical Roasters** fluid bed roasting system Provides 100% convection roasting.

#### STANDARD FEATURES

- Glass roasting chamber
- Digital temperature control
- Full automatic hot air flow control
- Interior lighting
- Chaff Collector

#### **OPTIONAL FEATURES**

- Touch screen profile system
- Compatibility with third-party profile software (Cropster / Artisan etc.)









Watch the dancing of the roasted coffee through the glass section.

Easy to use with four adjustable roasting profiles.

Appropriate Electricity

**Dimensions** 

Weight

Certificate



















150 gr

4 min

6 min

**Electricity** 

All types of electricity

27

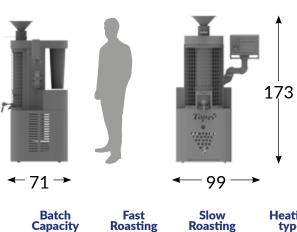
# Optical Coffee Roaster 1,5 kg

**Toper Optical Roasters** fluid bed roasting system Provides 100% convection roasting.

#### STANDARD FEATURES

- Glass roasting chamber
- Digital temperature control
- Sample spoon
- Full automatic hot air flow control
- Interior lighting
- Chaff Collector
- Touch screen profile system
- Compatibility with third-party profile software (Cropster / Artisan etc.)























1500 gr

6 min

11 min

Thermal

All types of electricity

156

CE



Control option with the sample spoon durig fluid bed roasting.

Advenced control panel for professional profile roasting

# Conduction Methods in Shop Type Roasters

During roasting process temperature spreads coffee beans through the conduction, convention, radiation. Coffee roasters with drums heating transfer occurs with 70% convection and 30% with conduction.



- HIZI - AYARI Drum

**Speed Control** 







Toper offers customized products for customers



TOPER offers roasting machine matching with the corporate identity. Colors are in RAL color catalog.



# Shop Type Coffee Roasting Machines

# **Optional Equipments**

#### Afterburner

Toper manufactures high-performance afterburner systems for reburning the unburned components, toxic gases, smoke, smell and dust particles before being discharged from the exhaust outlet of the roaster.

#### **Pneumatic loader**

Toper air V (pneumatic) loader / conveyor units are specially designed and manufactured for the transport and loading of coffee and other grain dry food products.

#### **Control Panel**

Toper machine control panels produced by your demand with buttons or touch screen. Both control types are compatible to computer supported profiles.



Toper destoner separate all kinds of stones, metals and other impurities in coffee beans and grain dry food products with compressed air (pneumatically).



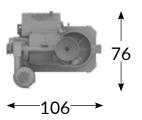


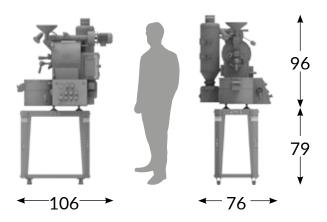
#### STANDARD FEATURES

- Double layered drum
- Digital temperature control
- Adjustable hot air control
- Chaff drawer under the drum
- Sample control lamp
- Chaff Collector

#### **OPTIONAL FEATURES**

- Touch screen profile system
- Multi-point temperature display with additional thermocouple
- Compatibility with third-party profile software (Cropster / Artisan etc.)
- Drum speed control
- Exhaust speed control
- Electrostatic flue gas conversion unit





Batch Capacity

**Fast** Roasting Slow Roasting

Heating type



Appropriate Electricity



Weight

**Certificate** 

1 Kg



6 Kg/hr






85

CE

3 Kg/hr

**Electricity** 



Electrostatic combustion unit usage indoor with possibility to use without flue

**Dimensions** 

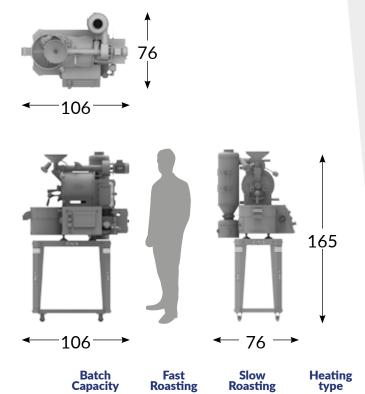
## TKM SX1G

#### STANDARD FEATURES

- Double layered drum
- Digital temperature control
- Adjustable hot air control
- Chaff drawer under the drum
- Sample control lamp
- Adjustable flame control
- Chaff Collector

#### **OPTIONAL FEATURES**

- Touch screen profile system
- Multi-point temperature display with additional thermocouple
- Compatibility with third-party profile software (Cropster / Artisan etc.)
- Drum speed control
- Exhaust speed control







**Excellent testing master** with the roasting capacity between 100gr and 1 kg

Adjustable flame level allows you to slow and fast roasting

Appropriate Electricity

All types of

electricity

**Dimensions** 

Weight

Certificate



















1 Kg

6 Kg/hr

3 Kg/hr

**Thermal** 

85

CE, UL, KGS

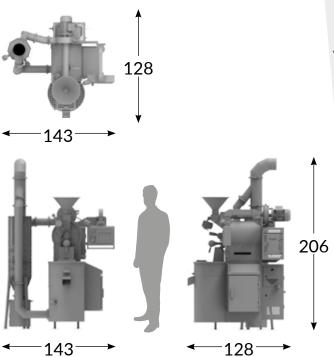
## TKM SX3E

#### STANDARD FEATURES

- Double layered drum
- Digital temperature control
- Adjustable hot air control
- Chaff drawer under the drum
- Sample control lamp
- Chaff Collector

#### **OPTIONAL FEATURES**

- Touch screen profile system
- Multi-point temperature display with additional thermocouple
- Compatibility with third-party profile software (Cropster / Artisan etc.)
- Drum speed control
- Exhaust speed control
- Afterburner / Flue gas conversion unit
- Destoner / Stone separator
- Fire protection system







Excellent roasting with touch screen.

Adjustable control panel make roasting machine easy to use by movement.

Appropriate Electricity

**Dimensions** 

Weight

Certificate



Batch Capacity



**Fast** 

Roasting



**Slow** 

Roasting





Heating type









3 Kg

12 Kg/hr

9 Kg/hr

**Electricity** 

3 Phase

410

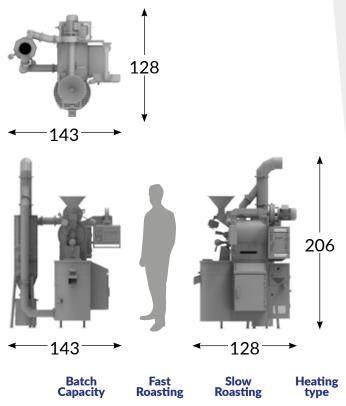
## TKM SX3G

#### STANDARD FEATURES

- Double layered drum
- Digital temperature control
- Adjustable hot air control
- Chaff drawer under the drum
- Sample control lamp
- Adjustable flame control
- Chaff collector

#### **OPTIONAL FEATURES**

- Touch screen profile system
- Multi-point temperature display with additional thermocouple
- Compatibility with third-party profile software (Cropster / Artisan etc.)
- Drum speed control
- Exhaust speed control
- Afterburner / Flue gas conversion unit
- Destoner / Stone separator
- Fire protection system







Cleaning is not a nightmare with clean chaff collector.

Adjustable flame level allows you to slow and fast roasting

Appropriate Electricity

**Dimensions** 

Weight

Certificate



















3 Kg

12 Kg/hr 9 Kg/hr

**Thermal** 

All types of

410

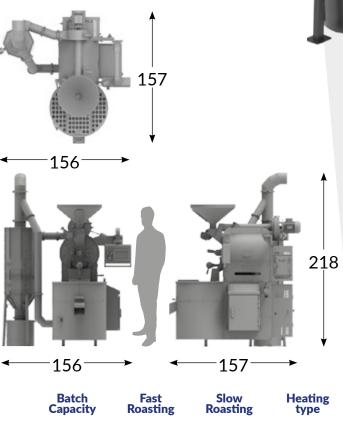
### TKM SX5E

#### STANDARD FEATURES

- Double layered drum
- Digital temperature control
- Adjustable hot air control
- Chaff drawer under the drum
- Sample control lamp
- Chaff Collector

#### **OPTIONAL FEATURES**

- Touch screen profile system
- Multi-point temperature display with additional thermocouple
- Compatibility with third-party profile software (Cropster / Artisan etc.)
- Drum speed control
- Exhaust speed control
- Afterburner / Flue gas conversion unit
- Destoner / Stone separator
- Fire protection system









Excellent roasting with touch screen.

Adjustable control panel make roasting machine easy to use by movement.

Appropriate Electricity

**Dimensions** 

Weight

Certificate

















5Kg 20 Kg/hr

15 Kg/hr

Electricity

3 Phase

W - 156 L - 157 H - 218

510


## TKM SX5G

#### STANDARD FEATURES

- Double layered drum
- Digital temperature control
- Adjustable hot air control
- Chaff drawer under the drum
- Sample control lamp
- Adjustable flame control
- Chaff Collector

#### **OPTIONAL FEATURES**

- Touch screen profile system
- Multi-point temperature display with additional thermocouple
- Compatibility with third-party profile software (Cropster / Artisan etc.)
- Drum speed control
- Exhaust speed control
- Afterburner / Flue gas conversion unit
- Destoner / Stone separator
- Fire protection system







Cleaning is not a nightmare with clean chaff collector.

Adjustable flame provides slow and fast roasting.

Appropriate Electricity

All types of

**Dimensions** 

Weight

Certificate

















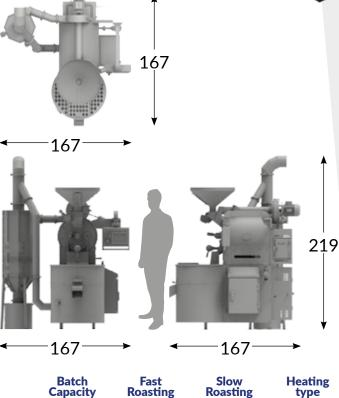


#### STANDARD FEATURES

- Double layered drum
- Digital temperature control
- Adjustable hot air control
- Chaff drawer under the drum
- Sample control lamp
- Adjustable flame control
- Chaff Collector

#### **OPTIONAL FEATURES**

- Touch screen profile system
- Multi-point temperature display with additional thermocouple
- Compatibility with third-party profile software (Cropster / Artisan etc.)
- Drum speed control
- Exhaust speed control
- Afterburner / Flue gas conversion unit
- Destoner / Stone separator
- Fire protection system









Excellent roasting with touch screen.

Adjustable control panel make roasting machine easy to use by movement.

Appropriate Electricity

**Dimensions** 

Weight

Certificate



















10 Kg

40 Kg/hr

30 Kg/hr

**Thermal** 

All types of

620


CE, UL, KGS

#### STANDARD FEATURES

- Double layered drum
- Digital temperature control
- Adjustable hot air control
- Chaff drawer under the drum
- Sample control lamp
- Adjustable flame control
- Chaff Collector

#### **OPTIONAL FEATURES**

- Touch screen profile system
- Multi-point temperature display with additional thermocouple
- Compatibility with third-party profile software (Cropster / Artisan etc.)
- Drum speed control
- Exhaust speed control
- Afterburner / Flue gas conversion unit
- Destoner / Stone separator
- Fire protection system





15 Kg

60 Kg/hr

45 Kg/hr

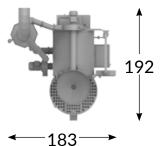
**Thermal** 


#### STANDARD FEATURES

- Double layered drum
- Digital temperature control
- Adjustable hot air control
- Chaff drawer under the drum
- Sample control lamp
- Adjustable flame control
- Chaff Collector

#### **OPTIONAL FEATURES**

- Touch screen profile system
- Multi-point temperature display with additional thermocouple
- Compatibility with third-party profile software (Cropster / Artisan etc.)
- Drum speed control
- Exhaust speed control
- Afterburner / Flue gas conversion unit
- Destoner / Stone separator
- Fire protection system





Batch Capacity

**Fast** Roasting

Slow Roasting

Heating



Appropriate Electricity



All types of

**Dimensions** 

Certificate

650

CE, UL, KGS









**Excellent** roasting with

touch screen.

Adjustable control panel make roasting machine easy to use by movement.

Weight

20 Kg

80 Kg/hr

60 Kg/hr



# Products for Shops



TKS 16S Vertical Coffee Grinder





Square Coffee Sample Silos TKBS 1-2-3

Cylindirical Coffee Sample TKBS 5-6-7





# Conduction Methods in Industrial Coffee Roasting

During roasting process temperature spreads to coffee beans through the conduction, convention, radiation. Coffee roasters with drums heating transfer occurs with 70% convection and 30% with conduction. If hotair system is preferred heating transfer occurs with the high possibility of convection. In addition to this, hotair system would allow you to use diesel gasoline.







Speed Control



**Speed Control** 



Saving



Toper offers customized products for customers



TOPER offers roasting machine matching with the corporate identity. Colors are in RAL color catalog.



# Industrial Coffee Roasting Machines

# **Optional Equipments**



Toper destoners pneumatically remove all kinds of stone, metal and similar foreign bodies existing in coffee beans, legumes, spices and grained food.

#### **Control Panel**

Toper machine control panel get produced by your demand with buttons or touch screen. Both control types are compatible to computer supported profiles.



Toper Z elevators are designed to

feed high-capacity machines that

process industrial grain products.

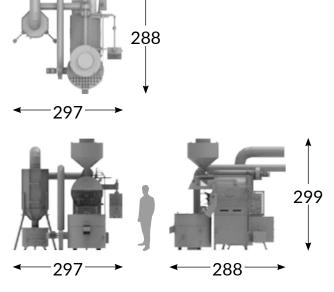


#### STANDARD FEATURES

- Double layered drum
- Digital temperature control
- Adjustable flame level
- Adjustable hot air flow control
- Reciprocating control valve hopper, drum, mixer.
- Touch screen profile system
- Compatibility with the third party profil softwares (Cropster / Artisan etc.)
- Multi-point temperature display with additional thermocouple
- Chaff collection drawer under the drum
- Sample control light

#### **OPTIONAL FEATURES**

- HOTAIR system allows 100% convectional heating
- Drum speed control
- Exhaust speed control
- Afterburner / Flue gas conversion unit
- Destoner / Stone separator
- Water cooling system
- Fire protection system







Slow Roasting





Thermal & Hotair







**Dimensions** 



Thermal | Ho

Weight

**Certificate** 

3 phase

Thermal Hotair 820 1100

CE



90 Kg/hr





Adjustable flame provides slow and fast roasting.

Topei

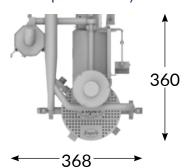
When you customize your machine you can choose thermal or hot air heating system.

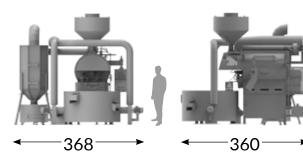
#### STANDARD FEATURES

- Double layered drum
- Digital temperature control
- Adjustable flame level
- Adjustable hot air flow control
- Reciprocating control valve hopper, drum, mixer.
- Touch screen profile system
- Compatibility with the third party profile softwares (Cropster / Artisan etc.)
- Multi-point temperature display with additional thermocouple
- Chaff collection drawer under the drum
- Sample control light

#### **OPTIONAL FEATURES**

- HOTAIR system allows 100% convectional heating
- Drum speed control
- Exhaust speed control
- Afterburner / Flue gas conversion unit
- Destoner / Stone separator
- Water cooling system
- Fire protection system





Batch Capacity

**Fast** Roasting

Slow Roasting Heating type

318

Appropriate Electricity

**Dimensions** 

Weight

**Certificate** 





Thermal









240 Kg/hr 60 Kg

180 Kg/hr

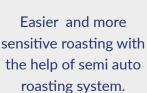
3 phase

Thermal | Hotair 1250 2500

CE



Toper





**Flawless** 

roasting by help

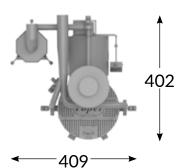
of touch screen.


#### STANDARD FEATURES


- Double layered drum
- Digital temperature control
- Adjustable flame level
- Adjustable hot air flow control
- Reciprocating control valve hopper, drum, mixer.
- Touch screen profile system
- Compatibility with the third party profile softwares ( Cropster / Artisan etc. )
- Multi-point temperature display with additional thermocouple
- Chaff collection drawer under the drum
- Sample control light

#### **OPTIONAL FEATURES**

- HOTAIR system allows 100% convectional heating
- Drum speed control
- Exhaust speed control
- Afterburner / Flue gas conversion unit
- Destoner / Stone separator
- Water cooling system
- Fire protection system









Fast Roasting Slow Roasting Heating type





**Dimensions** 



Certificate





















120 Kg

480 Kg/hr

360 Kg/hr

3 phase

W - 409 L - 402 Thermal Hotair 2000 3200

CE



Toper

Adjustable flame provides slow and fast roasting.

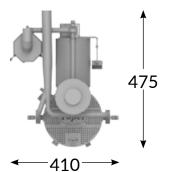
When you customize your machine you can choose thermal or hot air heating system.

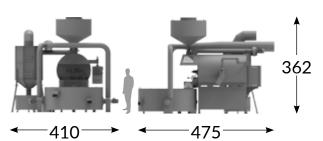
#### STANDARD FEATURES

- Double layered drum
- Digital temperature control
- Adjustable flame level
- Adjustable hot air flow control
- Reciprocating control valve hopper, drum, mixer.
- Touch screen profile system
- Compatibility with the third party profile softwares (Cropster / Artisan etc.)
- Multi-point temperature display with additional thermocouple
- Chaff collection drawer under the drum
- Sample control light

#### **OPTIONAL FEATURES**

- HOTAIR system allows 100% convectional heating
- Drum speed control
- Exhaust speed control
- Afterburner / Flue gas conversion unit
- Destoner / Stone separator
- Water cooling system
- Fire protection system





Batch Capacity

**Fast** Roasting

Slow Roasting Heating type

Appropriate Electricity

**Dimensions** 

Weight

**Certificate** 

















180 Kg

720 Kg/hr

540 Kg/hr

3 phase

Thermal |Hotair 2850 3800

CE







Easier and more sensitive roasting with the help of semi auto roasting system.

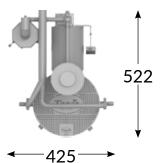
**Flawless** roasting by help of touch screen.

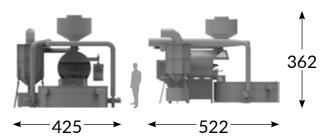
#### STANDARD FEATURES

- Double layered drum
- Digital temperature control
- Adjustable flame level
- Adjustable hot air flow control
- Reciprocating control valve hopper, drum, mixer.
- Touch screen profile system
- Compatibility with the third party profile softwares (Cropster / Artisan etc.)
- Multi-point temperature display with additional thermocouple
- Chaff collection drawer under the drum
- Sample control light

#### **OPTIONAL FEATURES**

- HOTAIR system allows 100% convectional heating
- Drum speed control
- Exhaust speed control
- Afterburner / Flue gas conversion unit
- Destoner / Stone separator
- Water cooling system
- Fire protection system





Batch Capacity

**Fast** 

Slow Roasting Heating type



Adjustable flame

provides slow and

fast roasting.

0 100

Certificate

When you customize

your machine you can

choose thermal or hot air

heating system.

Roasting



Thermal





**Thermal**|Hotair 4200

Weight

3400

240 Kg

960 Kg/hr

720 Kg/hr

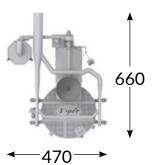
3 phase


#### STANDARD FEATURES

- Double layered drum
- Digital temperature control
- Adjustable flame level
- Adjustable hot air flow control
- Reciprocating control valve hopper, drum, mixer.
- Touch screen profile system
- Compatibility with the third party profile softwares ( Cropster / Artisan etc. )
- Multi-point temperature display with additional thermocouple
- Chaff collection drawer under the drum
- Sample control light

#### **OPTIONAL FEATURES**

- HOTAIR system allows 100% convectional heating
- Drum speed control
- Exhaust speed control
- Afterburner / Flue gas conversion unit
- Destoner / Stone separator
- Water cooling system
- Fire protection system







Fast Roasting Slow

Heating

Appropriate Electricity

Dimensions

Weight

Certificate

















500 Kg 2000 Kg/hr

1500 Kg/hr

Hotair

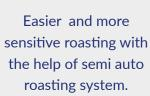
3 phase

7500

CE



Toper





Flawless roasting by help of touch screen.





#### New facilities from project design to production training

Toper provides turnkey lightning project services for tens of lightning production facilities worldwide. One of Toper's pioneering plant project services:

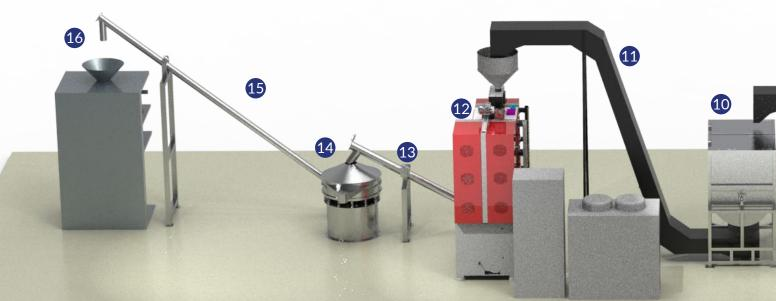
- Project Consultancy & Planning (Country, Harvest, Climate, Product Trend Analysis)
- Production Plan Design
- Environmental Planning
- Process Optimization
- Automation Design
- Production Line Manufacturing (Stock & Resting, Conveyor, Roasting, Grinding and Waste Management Machinery and Equipment)
- Transportation and Assembly
- Production tests and Personnel / Expert Training
- Commissioning
- 24/7 Support

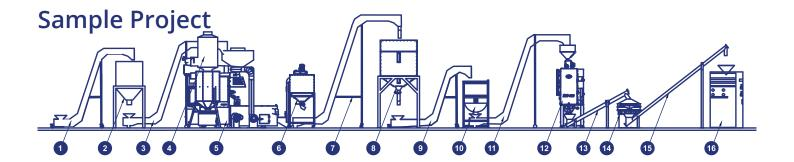
The basis of the Toper project management philosophy is to design optimum and up-to-date production facilities in line with the world coffee market projections.

#### Renovation and adaptation services

Toper also offers the renovation, adaptation and automation services of the old machine park and facility of every brand in line with the latest demands of the world coffee market.


Toper branded machinery and equipment can be added to the existing production lines with the highest efficiency.





- 1- Z Elevator
- 2- Green Coffee Bean Industrial Silo
- 3- Z Elevator
- 4- Afterburner TAB 240
- 5- Coffee Roasting Machine TKMSX240
- 6- Destoner TDS240
- 7- Z Elevator
- 8- Roasted Coffee Industrial Silo

- 9- Z Elevator
- 10- Mixer TMM 1000
- 11- Z Elevator
- 12- Roller Mill IBO 600
- 13- Screw Loader
- 14- Coffee power sieving machine
- 15- Screw Loader
- 16) Packing Machine



Industrial Supporting Units



# Qualitiy Certifications

Since it was established, TOPER focuses on customer satisfaction, continously improving, developments, it takes a lead in the sector, because of this TOPER earnt to get many quality certificates.

This quality perception allows TOPER to make coffee roasting machines for 146 countries.



ISO-9001:2015



CE Conformité Européenne



**ETL Listed Canada & USA** 



KGS Korean Gas Safety



**TSE Turkish Standardization Institute** 



**EAC Eurasian Conformity** 



**SASO Certificate of Conformity** 





Pancar OSB 7. Cadde No:22 Pancar, 35860

Torbali - IZMİR- Turkey

Phone: +90 232 254 01 21 ● +90 232 264 37 51

Fax:+90 232 237 21 27

